



In business for your business...

## COVID-19: State of Small Business

Key results – January 2021 Survey



2021-01-22

## Overview: CFIB surveys since mid-March

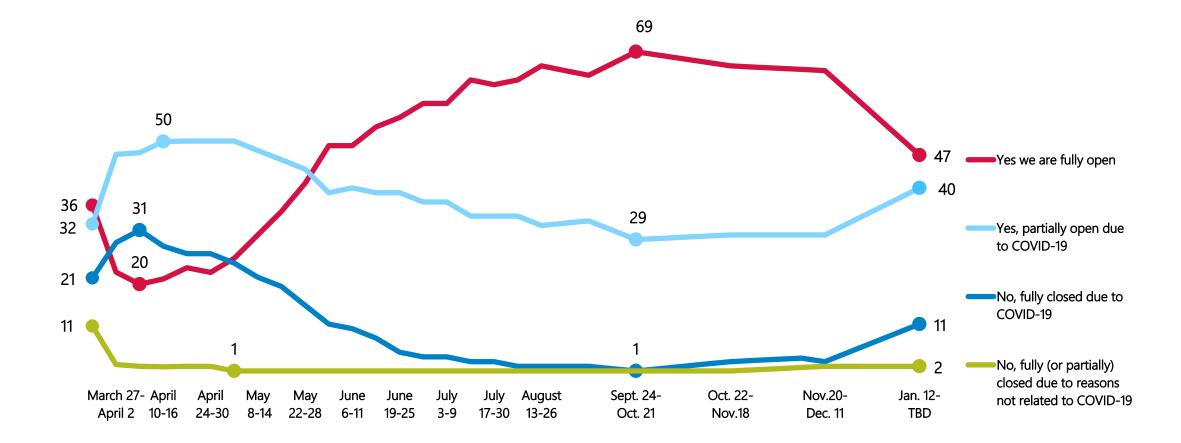
#### Previous surveys

- CFIB has surveyed members on the impacts of COVID-19 from the start of the pandemic (15 weekly surveys from mid March to early July, avg. n = 9,020)
- Moved towards biweekly surveys last summer (4 surveys from mid July to end of August, avg. n = 5,249), then monthly surveys in the fall (5 surveys from end of August to present, avg. n = 6,490)
- Current plan is to continue conducting monthly member surveys with key data on current business conditions through the *Your Voice* monthly survey
- The monthly Business Barometer was conducted bimonthly from March to May, then monthly afterwards

#### Survey data featured this month

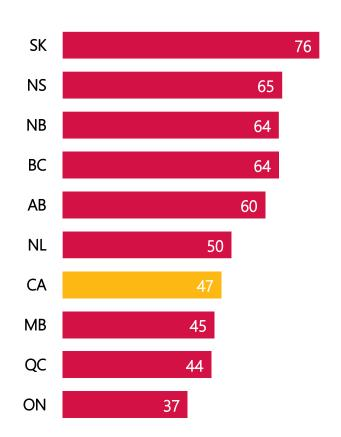
Survey:	Business Barometer (January 2021)	Your Voice – January 2021
Active dates:	Jan. 11-TBD	Jan. 12-29
Reminder email:		Jan. 19
Active days:	12	11
Respondents:	1,200	4,701

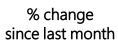
### As of today, is your business still open? (% response)



Source: CFIB, COVID-19 surveys – March 2020 to January 2021, full details at <u>https://www.cfib-fcei.ca/en/covid-19-surveys</u>

# Businesses fully open, by sector and province (% response)





0

-7

-5

-2

-7

-23

-18

-5

-26

-25

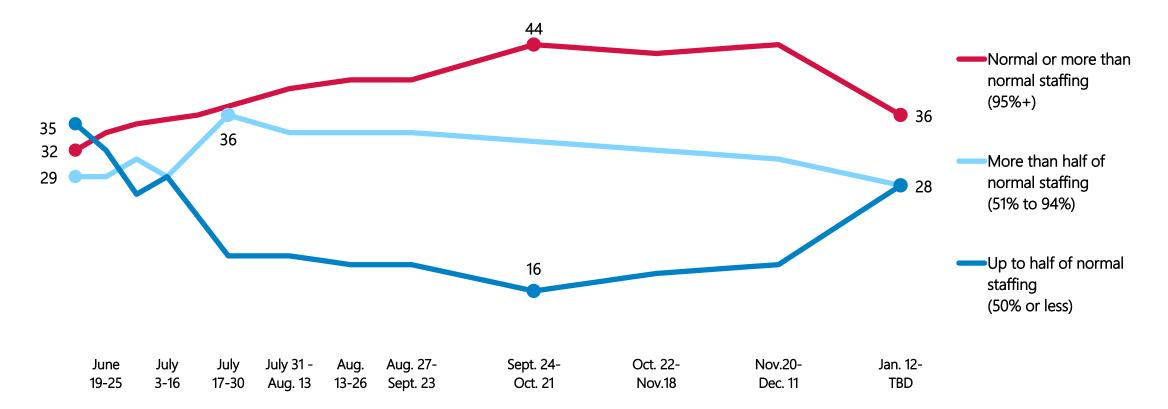
Transportation	72	-6
Manufacturing	68	-13
Construction	66	-18
Prof. Services	66	-8
Wholesale	65	-12
Agriculture	60	-12
Pers./Misc. Services	52	-23
Soc. Services	52	-12
Fin. Ins. etc.	50	-20
National	47	-18
Ent. & Admin. Mgmt.	45	-14
Retail	36	-29
Arts, Rec. & Info.	18	-11
Hospitality	10	-15

## % change since last month

Source: CFIB, Your Voice – January 2021 Survey, Jan. 12-TBD, 2021, preliminary results, n = 4,105.

#### **CFIB**.ca In business for your business.

## How much of your usual staffing capacity for this time of year is your business currently using? (% response)

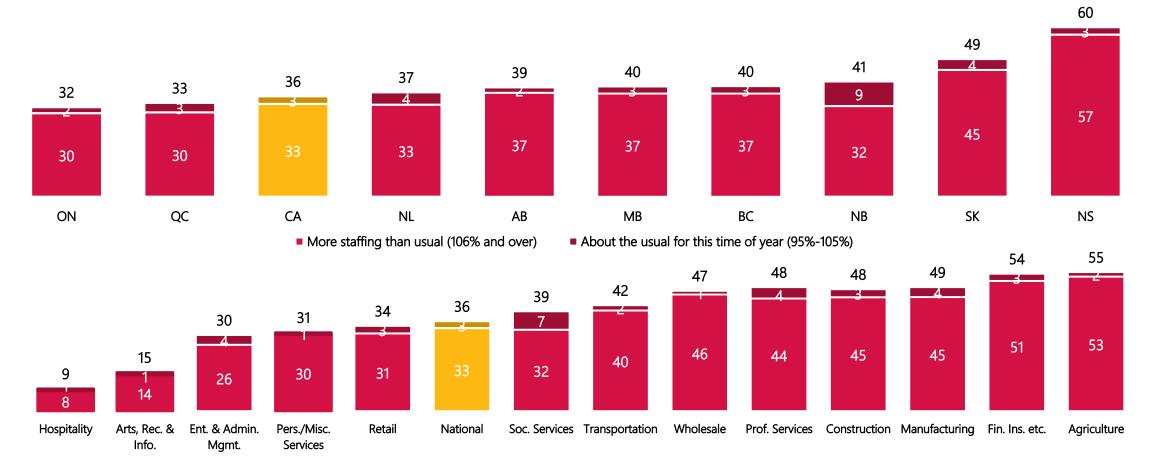


Source: CFIB, COVID-19 surveys – June 2020 to January 2021, full details at <u>https://www.cfib-fcei.ca/en/covid-19-surveys</u> Note: Percentages may not add to 100% due to exclusion of 'Not applicable – no staff at this time' and 'Don't know' categories.

#### In business for your business.

**CFIB**.ca

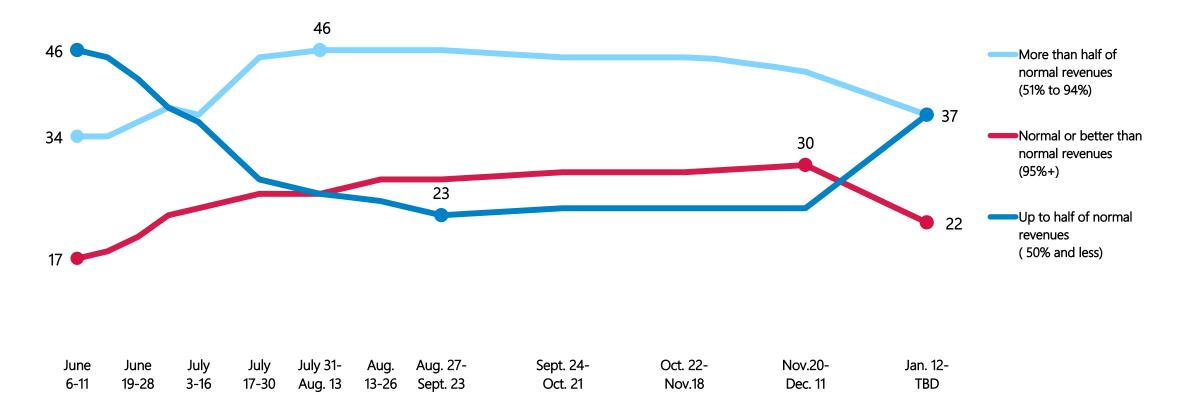
# Normal or above normal staffing, by province and sector (% response)



Source: CFIB, Your Voice – January 2021 Survey, Jan. 12-TBD, 2021, preliminary results, n = 4,661.

**CFIB**.ca

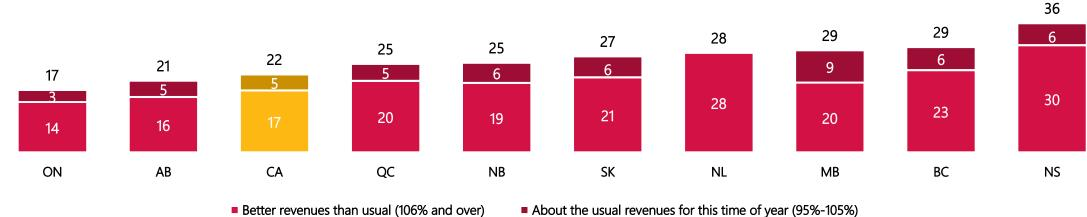
## How much of your usual revenues for this time of year is your business currently making? (% response)



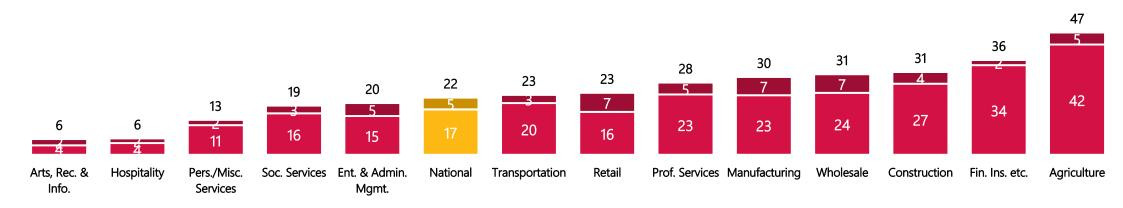
Source: CFIB, COVID-19 surveys – June 2020 to January 2021, full details at <u>https://www.cfib-fcei.ca/en/covid-19-surveys</u> Note: Percentages may not add to 100% due to exclusion of 'Not applicable – did not have revenues at this time in previous years' and 'Don't know' categories.

**CFIB**.ca

### Normal or better revenues, by province and sector (% response)



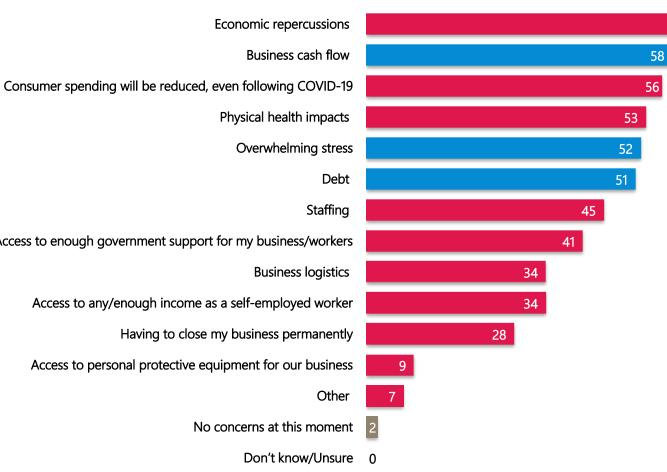
About the usual revenues for this time of year (95%-105%)



Source: CFIB, Your Voice – January 2021 Survey, Jan. 12-TBD, 2021, preliminary results, n = 4,585.

**CFIB**.ca

### What worries you most about COVID-19? (Select all that apply, % response)



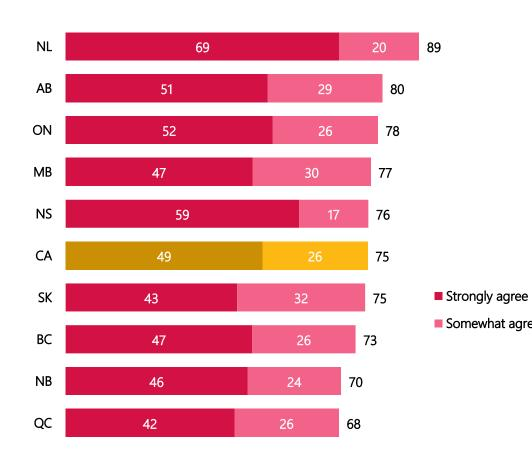
	Change from last survey		Most concerned sector this week
70	7	+4	Ent. Admin. Mgmt. (+8)
	7	+6	Hospitality (+16)
	7	+1	Retail (+10)
	2	-2	Soc. Services (+9)
	8	-1	Hospitality (+15)
	7	+5	Arts & Rec. (+18)
	7	+3	Hospitality (+16)
	7	+1	Hospitality (+22)
	7	+1	Retail (+17)
	7	+4	Hospitality (+14)
	7	+2	Hospitality (+19)
	Я	-3	Soc. Services (+6)
	=	0	Prof. Services (+5)
	=	0	Agriculture (+2)
	=	0	Agriculture (+2)

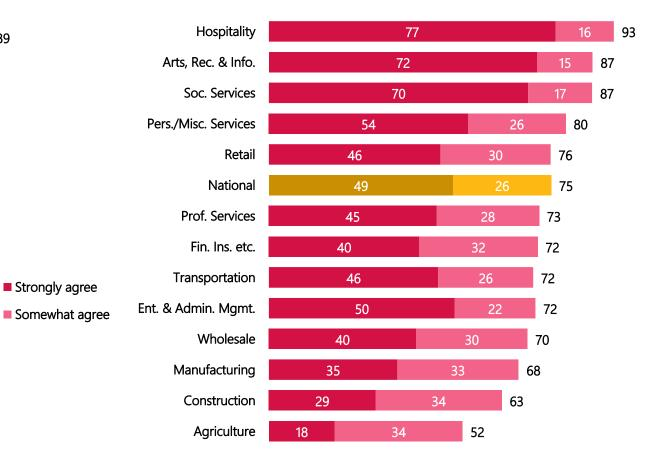
Access to enough government support for my business/workers Access to any/enough income as a self-employed worker Having to close my business permanently Access to personal protective equipment for our business No concerns at this moment 2

Source: CFIB, Your Voice – January 2021 Survey, Jan. 12-TBD, 2021, preliminary results, n = 4,694. Notes: 1) The answer choices displayed here have been simplified. See appendix for the complete answer choices. 2) Respondents were allowed to select more than one answer choice. Percentages will not add to 100%.

#### CFIB.ca

## "2020 was the most difficult year ever for our business" (% response)





Source: CFIB, Your Voice – January 2021 Survey, Jan. 12-TBD, 2021, preliminary results, n = 4,293.

#### In business for your business.

**CFIB**.ca

# What three words would you use to describe 2020 for your business?



Source: CFIB, Your Voice – January 2021 Survey, Jan. 12-TBD, 2021, preliminary results.

# What three words would best describe how you feel about 2021?



Source: CFIB, Your Voice – January 2021 Survey, Jan. 12-TBD, 2021, preliminary results.

# Difficult decisions ahead (% response)

Our business will have a smaller physical footprint (less square footage owned/leased) in 2021

Pased) in 2021 10 8 8 22 12 40

13

We are actively considering bankruptcy/winding down our business as a result of COVID-19

Strongly agree

**CFIB**.ca

Somewhat agree

Don't know/Unsure

Not applicable

7

Somewhat disagree
Strongly disagree

52

Source: CFIB, Your Voice – January 2021 Survey, Jan. 12-TBD, 2021, preliminary results, n = 4,281, n = 4,268.

## New Research Released This Week

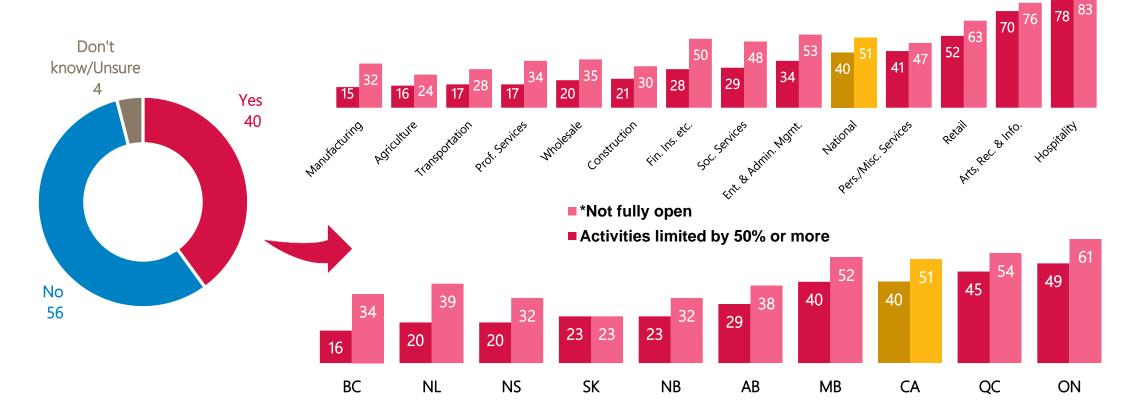


71,000–222,000 businesses are still at risk of closing due to COVID-19, in addition to the 58,000 businesses that already closed.

Source: CFIB, Canadian businesses and jobs at risk due to COVID-19, January 2021.

Link to full research report: https://www.cfib-fcei.ca/en/media/news-releases/181000-canadian-small-business-owners-now-contemplating-pulling-plug-putting-24

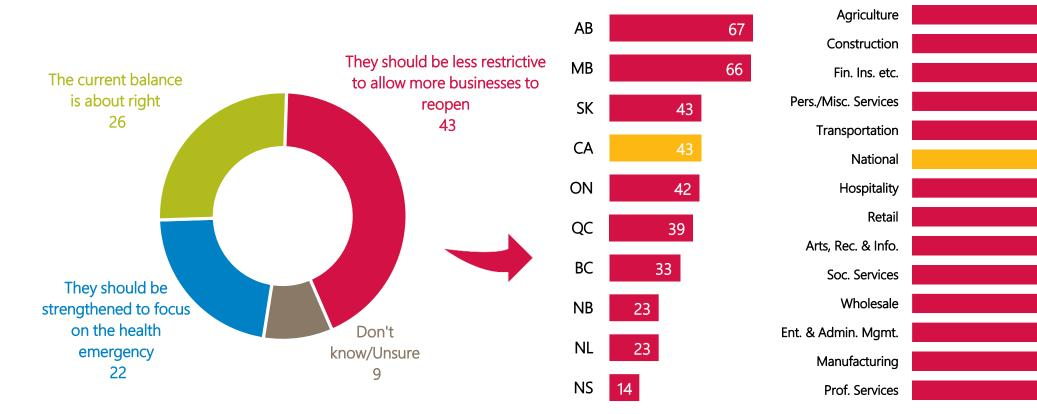
As of today, is your business under government lockdown or restrictions limiting its activities by 50% or more? (% response)



Source: CFIB, Your Voice – January 2021 Survey, Jan. 12-TBD, 2021, preliminary results, n = 4,676, \*n = 4,105. Note: \*Includes percentage of businesses that indicated they are partially open or fully closed due to COVID-19.

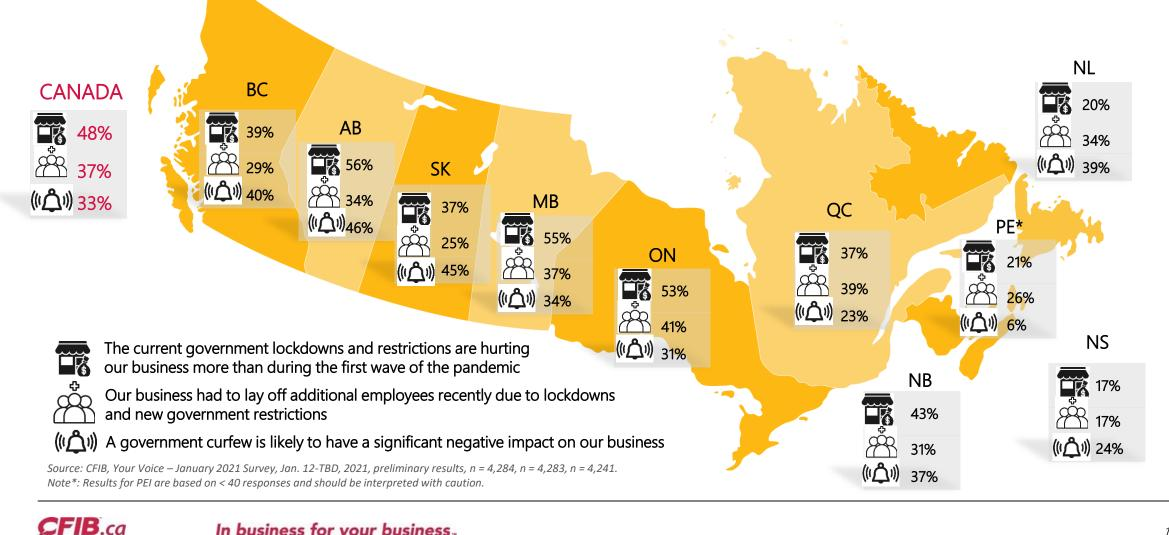
#### **CFIB**.ca In business for your business.

Which of the following best represents your business's views on current government lockdowns or business restrictions in your province? (% response)

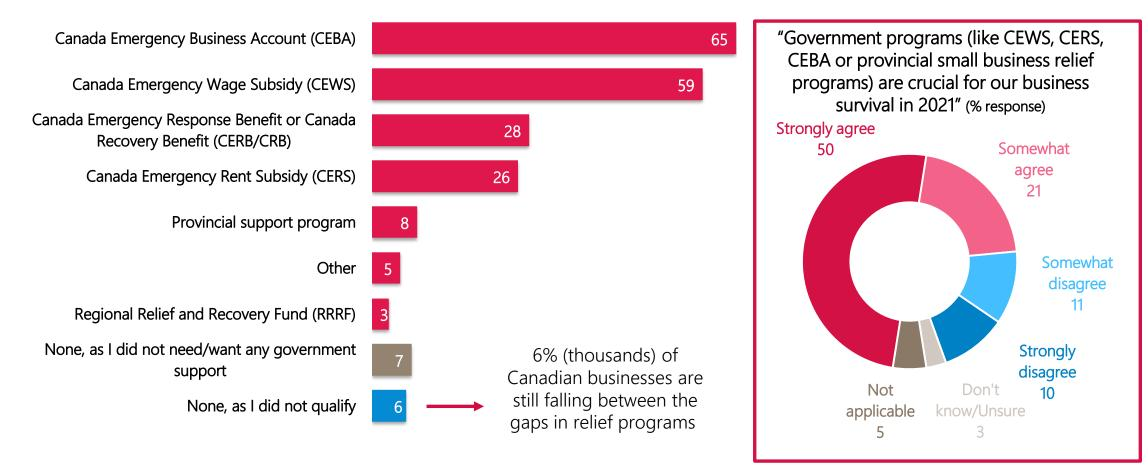


Source: CFIB, Your Voice – January 2021 Survey, Jan. 12-TBD, 2021, preliminary results, n = 4,331.

## Impact of current wave of lockdowns and restrictions on small businesses



# Has your business used (or is using) any of the following government emergency support programs? (% response)



Source: CFIB, Your Voice – January 2021 Survey, Jan. 12-TBD, 2021, preliminary results, n = 4,485, n = 4,279.

#### In business for your business.

CFIB.co

## Appendix

# Complete answer choices – What worries you most about COVID-19? (slide 9)

Economic repercussions (on provincial, national and/or global economy)

Consumer spending will be reduced, even following the COVID-19 crisis

Business cash flow (paying rent, meeting payroll, paying suppliers/mortgage/other bills, getting paid)

Physical health impacts (on myself, my staff or others)

Debt (long-term financial consequences of debt and depleted savings)

Overwhelming stress

Staffing (layoffs, retention, refusal to work)

Access to enough government support for my business/workers

Business logistics (getting and shipping products, managing inventories)

Access to any/enough income as a self-employed worker

Having to close my business permanently

Access to personal protective equipment for our business

Other (Please specify)

No concerns at this moment

Don't know/Unsure

#### FIB.ca In business for your business.